



ACCIÓ Regional Government of Catalonia (Generalitat de Catalunya)



The contents of this document are subject to a Creative Commons licence. Unless otherwise indicated, reproduction, distribution and public communication are allowed, provided the author is quoted, no commercial use is made thereof and no derivative work is distributed. Please refer to a summary of the licence terms on: https://creativecommons.org/licenses/by-nc-nd/4.0/

**Execution** ACCIÓ Strategic and Competitive Intelligence Unit

Barcelona, March 2020





# **1. Context**

How and when the project was created. Its context.

# **2. Project**

What it consists of. Its goals. The information it includes.

# **3.** Companies

The companies in the search engine. Their sectors. Their location.

# 4. Business

How it helps generate opportunities. How it is linked to ACCIÓ services. How registrations work.





# 1. Context

#### How and when the project was created. Its context.

# 2. Project

What it consists of. Its goals. The information it includes.

## **3. Companies**

The companies in the search engine. Their sectors. Their location.

# 4. Business

How it helps generate opportunities. How new entries work and how information is maintained.



# Catalonia: a powerful, industrial and open economy

# An economic driving force in Europe:

# An industry-based economy:

#### With 7.6 million inhabitants, 1.5% of the European population and in line with countries such as Switzerland or Austria, Catalonia generates GDP of 242,313 million euros, similar to that of Denmark and above that of Finland.

The Catalan economy is diversified and industrial. Industry accounts for 21% of the GDP, above the 20% set by the European Commission for 2020. If services and activities related to industry are included, this percentage rises to 50% of the GDP.

# An exporting, competitive and innovative industry:

The Catalan economy is open and exporting. Exports account for 71,624 million euros a year. The ratio of exports to GDP is similar to that of Denmark or Sweden, and higher than that of Portugal or Finland. What is more, Catalonia stood at the forefront in terms of attracting foreign investment in manufacturing in Spain in 2018.









# **National Pact for Industry**

The development of a search engine for production capacities in Catalonia is one of the measures of the National Pact for Industry signed in 2017 by the Government of the Generalitat and the social partners.


The **National Pact for Industry** strives to promote **industry** as the mainstay of the Catalan economy. One of the measures involves promoting sector-based platforms for the seven areas of the RIS3CAT, in order to **promote Catalan industry worldwide**.





# Catalonia Industry Suppliers is an **on-line** platform to promote industry in Catalonia worldwide.

It provides companies with information on products and applications by industrial companies, and must enable international manufacturers, distributors, importers and investors to find suppliers and partners in Catalonia.







## **1. Context**

How and when the project was created. Its context.

# **2. Project** What it consists of. Its goals. The information it includes.

# **3. Companies**

The companies in the search engine. Their sectors. Their location.


# 4. Business

How it helps generate opportunities. How new entries work and how information is maintained.



It offers a full description of each of the sectorbased areas in Catalonia (RIS3CAT) with the production capacities and main data of each sector. From here, it is possible to download documents and reports, read success stories, and access the different players in the ecosystem.

It offers the possibility of finding products and application by industrial companies on line, and provides contact details. This generates business opportunities, as it enables international manufacturers, importers and investors to find suppliers and partners in Catalonia.







Discover how international companies are finding providers in Catalonia (Or even launch your own business opportunity!)



# **Search Engine**

Catalonia Industry Suppliers provides companies with an intelligent **search engine** to find products and production capacities and locate the companies offering them in Catalonia.

A **product** search enables you to access the results and filter them by sector of origin, by **application** of that product, by turnover and employment level of the production companies, and to search by location.

It is open to production and export companies from Catalonia.

Find your supplier or partner here			
Search by company name, products, sector, brands, location		Q Or See all »	
			4
Search results			
			-
Search by	ear all	TURNOVER	~
		2-5M € (12) 5-10 M € (8)	
cork		10-50 M € (7)	
		0-2 M € (2)	
TOP INDUSTRY SECTORS	~	<b>50-100</b> M € (0)	
Other Consumer Goods (21)		>100 M€(0)	
Paper and Packaging (20)		EMPLOYEES	~
Metal and Metallurgy (4)		10-50 (20)	
Chemical and Plastics (3)		50-100 (5)	
Education, Training and Editorial Services (2)		<10 (3)	
View all industry sectors (35)		100-500 (1)	
TOP APPLICATIONS	~	>500 (0)	
Wine and Beverage (22)		LOCATION	~
Food and Gourmet Products (4)		Province	
Fashion and Textile (3)			~
Homewares and Furnishings (3)		City	
Paper and Packaging (3)			



# Which companies are included?

Certain requirements to form part of the directory include having a production site in Catalonia, the size, the export activity, and having international internet presence.

#### Industries with a production site in Catalonia:

Companies with a production site in Catalonia, and industrial and machinery and equipment repair and installation activities. Companies from technological, video games, audiovisual, telecommunications sectors, etc. and sectors closely linked to industry, such as engineering companies or design centres.

Not micro- enterprises:	With export activity:	With international internet presence /
Companies with more than 10	Catalan or foreign companies identified in the ACCIÓ exporting company	focusing on exports:
employees or with a turnover of over €2 M.	census.	This is an important factor with regard to selling internationally.

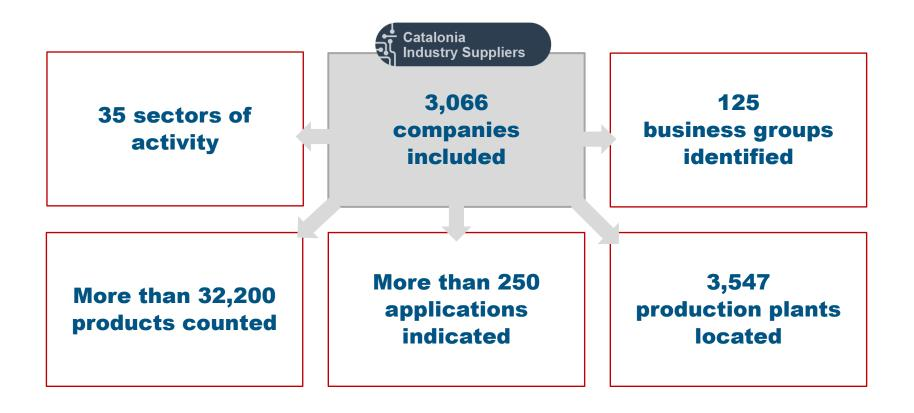
#### Excluded

Companies with only an HQ in Catalonia (no plant or design or research centre) or that are marketing or distribution, construction, public, consultancy, financial, or personal service companies.



## **The size of Catalonia Industry Suppliers**

**Over 32,000 products from more than 3,000 companies classified into 35 sectors.** 





# What data do we analyse for each company?

To make searches easier, the activity of the companies is described, the products and their applications are listed and classified, and the location details of the production plants are given.

General activity	<ul> <li>A brief description of what the company does.</li> <li>The sector(s) to which it belongs.</li> <li>The CNAE code for its main activity.</li> </ul>
Products and applications	<ul> <li>The products it works (from the website or catalogue).</li> <li>The areas of application of its products, whether they are general or more specific applications. Up to 250 applications have been listed and standardised.</li> <li>One or several product codes, according to the CPA (Classification of Products by Activity) to be able to link companies with similar products.</li> <li>Products/classifications/specific terminology per sector.</li> <li>Key words (synonyms, related words, etc.) useful for establishing semantic relationships for the products.</li> </ul>
Location details	<ul> <li>Basic contact details (phone no., address, e-mail, etc.).</li> <li>The location of their production plants.</li> </ul>
Economic data	<ul> <li>Size of the company: turnover, employees.</li> <li>Exports and export markets.</li> <li>Quality certificates, brands, etc.</li> <li>Lists of company groups.</li> </ul>





## **1. Context**

How and when the project was created. Its context.

# **2. Project**

What it consists of. Its goals. The information it includes.

# **3. Companies**

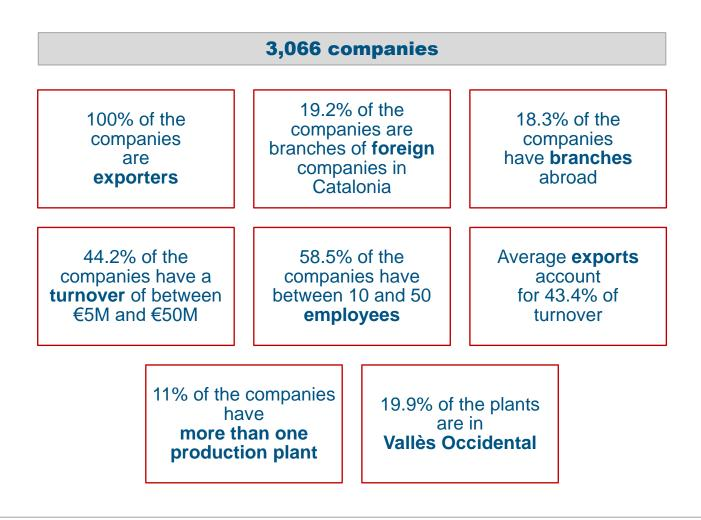
#### The companies in the search engine. Their sectors. Their location.

# 4. Business

How it helps generate opportunities. How new entries work and how information is maintained.



# **Profile of the companies in Catalonia Industry Suppliers**





**Source:** SCI (ACCIÓ) based on data from the 3,066 companies in Catalonia Industry Suppliers and other business censuses

#### In which areas do the companies in Catalonia Industry Suppliers operate?

operater				
Food Industries (619)			Design Industries (550)	
	Agriculture Food and Gourmet Products Wine and Beverage (tobacco included)			Fashion and Textile Homewares and Furnishings Other Consumer Goods
Chemical, Energy and R	Resources Industries (750)		Sustainable Mobility and	Smart Cities Industries (399)
	Chemical and Plastics (except packaging) Circular Economy Energy and Resources Raw Materials			Automotive and Motorcycle Other Transportation Industries Logistics, Transport and E-commerce Smart Cities
Health, Well-being and L	ife Sciences Industries (294)		Cultural and Experience-I	pased Industries (181)
	Biotechnology Pharmaceutics Health and Medical Equipment Wellness and Beauty			Digital Content and Media Mobile and Videogames Education, Training and Editorial Services Sports Tourism, Culture and Leisure
Industrial Systems, Sma	rt Industry and 3D Printing (1.988)		Other Industries (270)	
	Electronics and Electricity ICT and Digital Transformation Machinery and Equipment (with componer Metal and Metallurgy Paper and Packaging (all materials) Smart Industry and 3D Printing	ıts)		Consulting, Professional & Human Resources Financing and Insurance Infrastructures and Construction Other Services Public Administration R&D

Generalitat de Catalunya

ACCI

# **Location of the production plants**

The 3,097 companies in Catalonia Industry Suppliers have 3,580 associated production plants.

11% of the companies have identified more than one production plant in Catalonia.

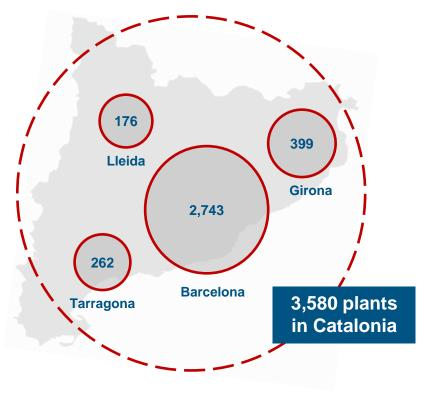
Plants	Companies	%
One plant	2,761	89.20%
Two plants	255	8.20%
Three plants	53	1.70%
Four plants	16	0.51%
Five plants	4	0.13%
Six plants	1	0.04%
Seven plants	3	0.09%
Eight or more plants	4	0.13%
TOTAL	3,097	100.00%

Generalitat

de Catalunva

ACCIO

76.6% of the plants are in the districts of Barcelona, 11.1% in Girona, 7.3% in Tarragona, and 5.0% in Lleida.



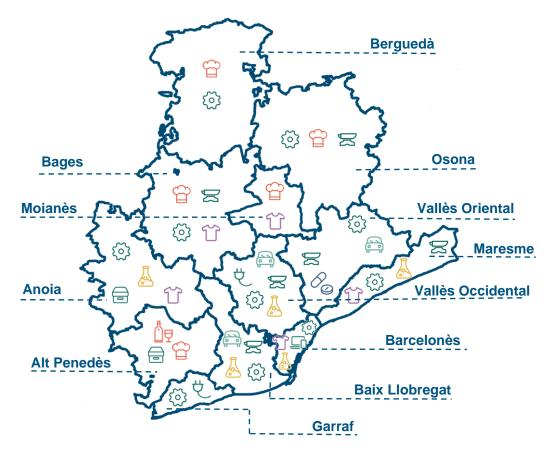
**Source:** SCI (ACCIÓ) based on data from the 3,097 companies in Catalonia Industry Suppliers

# **Production plants in Barcelona**

In the districts of Barcelona, machinery and equipment, chemicals and plastics account for 19.6% and 13.0% of the **2,743 production plants** 

identified.

Barcelona			
Main sectors	Number of plants	% of the total in the province	
Machinery and Equipment	538	19.6%	
Chemical and Plastics	356	13.0%	
Metal and Metallurgy	280	10.2%	
Paper and Packaging	242	8.8%	
Automotive and Motorcycle	164	6.0%	



Pharma

Chemical and Electronics and Plastics Electricity

Food and Gourmet Products

Wine and □ P Beverage

Paper and Packaging

ICT and Digital Transformation

5 Fashion and Automotive and Textile Motorcycle

Machinery and 507 equipment

Metal and Metallurgy

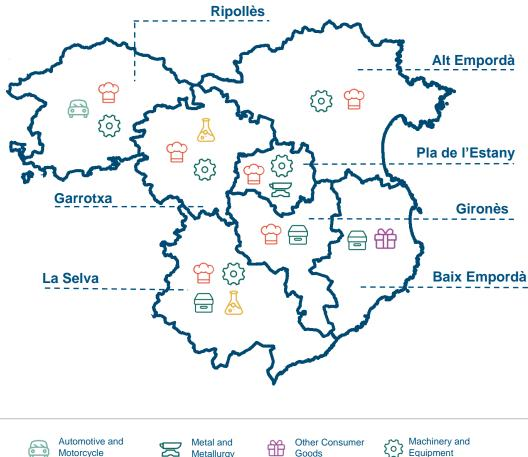


Source: SCI (ACCIÓ) based on data from the 3,580 plants in **Catalonia Industry Suppliers** Note: the map includes the icons of the sectors with most production plants in each district. Each plant can be assigned to more than one sector

## **Production plants in Girona**

In the districts of Girona, food and machinery and equipment represent 23.8% and 16.5% of the 399 plants identified, respectively.

Girona			
Main sectors	Number of plants	% of the total in the province	
Food and Gourmet Products	95	23.8%	
Machinery and Equipment	66	16.5%	
Metal and Metallurgy	54	13.5%	
Chemical and Plastics	53	13.3%	
Paper and Packaging	40	10.0%	





Food and Gourmet Products

Paper and F Packaging Motorcycle

Metallurgy

Goods

Equipment



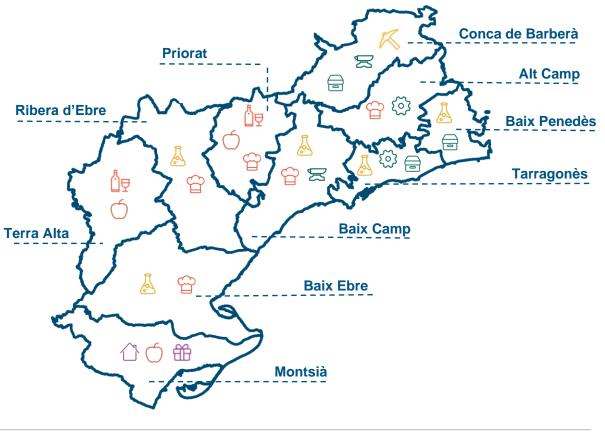
Source: EIC (ACCIÓ) based on data from the 3,580 plants in **Catalonia Industry Suppliers** 

Note: the map includes the icons of the sectors with most production plants in each district. Each plant can be assigned to more than one sector

# **Production plants in Tarragona**

In the districts of Tarragona, food and chemicals and plastics represent 21.4% and 19.5% of the 262 plants identified, respectively.

Tarragona			
Main sectors	Number of plants	% of the total in the province	
Food and Gourmet Products	56	21.4%	
Chemical and Plastics	51	19.5%	
Agriculture	38	14.5%	
Machinery and Equipment	37	14.1%	
Metal and Metallurgy	32	12.2%	



Agriculture

Chemical and Homewares and Plastics Furnishings

Food and Gourmet )Ā

2

Products

Wine and Paper and ə Beverage Packaging

Other Raw Ŧ Consumer Goods Materials

Machinery and equipment

Metal and Metallurgy



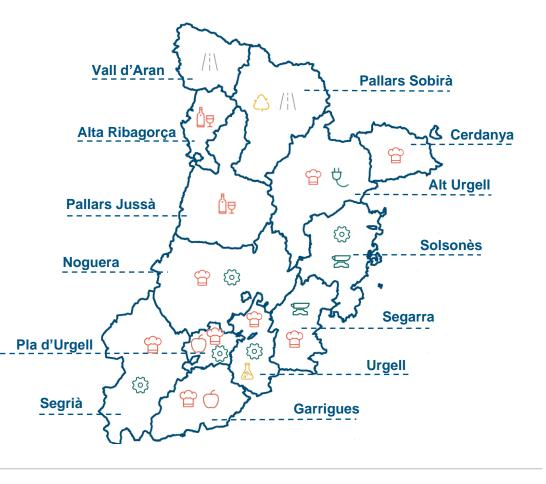
Source: EIC (ACCIÓ) based on data from the 3,580 plants in **Catalonia Industry Suppliers** Note: the map includes the icons of the sectors with most

production plants in each district. Each plant can be assigned to more than one sector

# **Production plants in Lleida**

In the districts of Lleida, machinery and equipment, and food represent 22.7% and 21.0% of the 176 plants identified, respectively.

Lleida			
Main sectors	Number of plants	% of the total in the province	
Machinery and Equipment	40	22.7%	
Food and Gourmet Products	37	21.0%	
Metal and Metallurgy	25	14.2%	
Agriculture	25	14.2%	
Chemical and Plastics	19	10.8%	



) Agriculture 🛛 🛴

Chemical and Plastics Electronics and Electricity

Food and Gourmet Products

t Uvine and Beverage

Infrastructures

Circular

Economy

Machinery and equipment

Metal and Metallurgy

ACCIÓ I Generalitat de Catalunya **Source:** SCI (ACCIÓ) based on data from the 3,580 plants in Catalonia Industry Suppliers

**Note:** the map includes the icons of the sectors with most production plants in each district. Each plant can be assigned to more than one sector



## **1. Context**

How and when the project was created. Its context.

# **2. Project**

What it consists of. Its goals. The information it includes.

### **3.** Companies

The companies in the search engine. Their sectors. Their location.

# 4. Business

How it helps generate opportunities. How new entries work and how information is maintained.



# **Catalonia Industry Suppliers is a tool to generate business in industry**

It helps **improve the international visibility** of the industrial companies in Catalonia at no extra cost. It provides information on **products, applications and contact details** of manufacturers and producers.



It offers the possibility of receiving **business offers** and acts as a search engine of reference in the ACCIÓ supplier search service.

It is open to **the registration of new** production and export companies and to **the permanent updating of information**, either through the incorporation of new sectors or on request by the companies themselves.





# Registering

Requests to register with the directory can be made easily on line.

Company VAT-Nr (NIF)*	
(Ex. B12345678)	
Company name*	
Country*	Espanya 👻
Postal code*	-
Town	-
Province	-
Address	
Web*	
Company email*	
Phone*	
Activity description*	
Phone*	

ompany data	
Main sector of activity*	Choose an option 👻
Other sectors of activity (max. of 3 sectors)	Choose one or more options
NACE	
List of products* (Use a comma to separate different products)	
Fields of application of your products* (max. of 7 applications)	Choose one or more options •
Other specific applications (Use a comma to separate different products)	
Technologies (max. of 3 technologies)	Choose one or more options •
Other technologies	
Export markets	
Brands	
Quality certifications	



# suppliers.catalonia.com

## industry.suppliers@catalonia.com





